EMERGING MARKETS EQUITY STRATEGY

as at 31 December 2024

We have a highly selective, concentrated approach to investing in companies that can deliver compound wealth creation over the long term, because we believe that it is companies that create wealth, not equity markets.

INVESTMENT APPROACH

Company focus

Unconstrained, rigorous in-house company research is based on our consistently applied philosophy and process. We only select those businesses which meet our stringent investment criteria.

Team approach

We invest as a team. Our longtenured, experienced investment team challenges and debates all proposals.

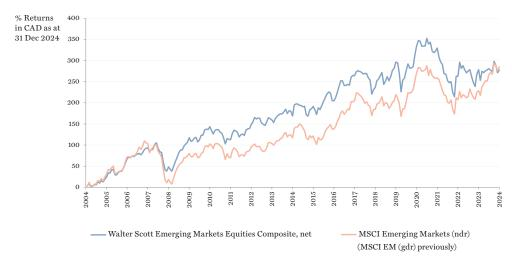
Long-term investment horizon

We invest for the long term in order to exploit the power of compound growth.

ESG integration

Analysis of environmental, social and governance (ESG) risks and opportunities is integrated into our investment process. We believe that financially material ESG factors can be an important indicator of a company's ability to prosper over the long term.

20-YEAR CUMULATIVE PERFORMANCE



ANNUALISED PERFORMANCE

Returns in CAD % as at 31 December 2024	1 Year	3 Years	5 Years	10 Years	15 Years	20 Years	25 Years
Walter Scott Emerging Markets Equities Composite, net	-0.2	-4.2	-1.0	3.5	3.7	6.9	6.2
MSCI Emerging Markets (ndr) (MSCI EM (gdr) previously)	17.3	2.4	3.8	5.9	5.2	7.0	5.6

CALENDAR YEAR PERFORMANCE

Returns in CAD % as at 31 December 2024	2024	2023	2022	2021	2020	2019	2018	2017	2016	2015
Walter Scott Emerging Markets Equities Composite, gross	0.5	5.0	-14.8	-0.3	10.2	18.9	-7.0	20.4	5.3	9.2
Walter Scott Emerging Markets Equities Composite, net	-0.2	4.2	-15.5	-1.0	9.4	18.0	-7.7	19.5	4.6	8.4
MSCI Emerging (ndr)	17.3	6.9	-14.3	-3.4	16.2	12.4	-6.9	28.3	7.3	2.0
Excess Returns (net vs index)	-17.5	-2.7	-1.2	2.4	-6.8	5.6	-0.8	-8.8	-2.8	6.3

Past performance is not a guide to future performance and returns may also increase or decrease as a result of currency fluctuations.

Source: Walter Scott (Strategy), MSCI (Index). Gross performance returns do not reflect the deduction of investment advisory fees which if applied would reduce returns but they do reflect the reinvestment of dividends and/or other earnings. Net performance returns reflect the deduction of a model management fee of 0.75% per annum and the reinvestment of dividends and/or other earnings. Please refer to the back page for further information.

MSCI Emerging Markets is used as a comparative index for this strategy for illustrative purposes. The strategy does not aim to replicate the composition or performance of the comparative index.

Walter Scott claims compliance with the Global Investment Performance Standards (GIPS®). GIPS® is a registered trademark of CFA Institute does not endorse or promote this organization, nor does it warrant the accuracy or quality of the content contained herein.

STRATEGY OVERVIEW

The Emerging Markets Equity strategy aims to provide investors with a favourable real rate of return over the long term by investing in a portfolio of leading companies listed primarily in emerging markets. The strategy may also invest in companies which have the majority of their business or assets located in emerging markets but which are listed elsewhere. Stocks are selected through fundamental, in-house company analysis.

The portfolio will typically consist of 40-60 world-class companies we consider capable of generating superior real returns over the long-term. These will be companies which we believe demonstrate high levels of durable growth and profitability, alongside strong balance sheets.

Our unconstrained approach typically leads to portfolios that bear little or no resemblance to any stock market index.

C\$112.4bn firm wide AUM C\$0.5bn emerging markets equity strategy AUM Composite inception date: 30 November 1997

PORTFOLIO CHARACTERISTICS

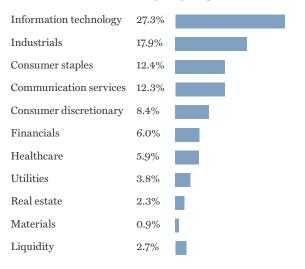
	Portfolio
Number of Securities	43
Operating Margin	14.1%
ROE	13.2%
Net Debt to Equity*	16%
P/E Ratio	18.5x
Dividend Yield**	2.6%
Active Share	82%
Portfolio Turnover (Typical Annual Range) †	10%-20%

Source: Walter Scott, FactSet & MSCI. Portfolio Characteristics are subject to change and are based on a Walter Scott Emerging Markets Equity representative portfolio as at 31/12/2024.

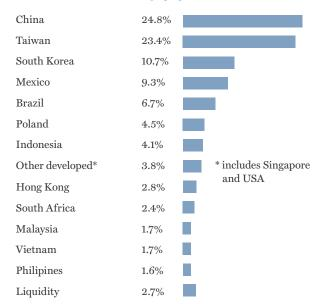
TOP TEN STOCKS

Stock	% of portfolio
Taiwan Semiconductor	8.4
Tencent	4.5
Tencent Music Entertainment	4.2
ACL	3.5
OMA	3.2
AirTAC International	3.2
Mindray	3.1
Samsung	3.1
Leeno Industrial	3.1
Grupo ASUR	3.0

SECTOR



COUNTRY



Source: Walter Scott, Emerging Markets Equity representative portfolio as at 31/12/2024 used to demonstrate Top Ten Stocks, Sector and Region information. The representative portfolio adheres to the same investment approach as the Walter Scott Emerging Markets Equity Strategy. All holdings are subject to change. Information is historical and may not reflect current or future portfolio's. Percentages may not equal 100% due to rounding.

This information should not be considered a recommendation to purchase or sell any security. The data shown should not be relied upon as a complete listing of the strategy's holdings as information on particular holdings may be withheld. There is no assurance that any securities shown will remain in a portfolio at the time you receive this factsheet or that securities sold have not been repurchased. It should not be assumed that the holdings listed were or will prove to be profitable or that the investment decisions Walter Scott makes in the future will be profitable or will equal the investment performance illustrated.

^{*}Net Debt to Equity figure excludes securities from the financial sector.

^{**}Calculated, based on MSCI definition, using current holdings and reflecting the deduction of a model fee of 0.75% per annum (see Fees section for more detail).

[†]Based on the last 10 calendar years of representative portfolio turnover.

FIRM DEFINITION

Walter Scott & Partners Limited ("Walter Scott") is an investment management firm authorised and regulated in the United Kingdom by the Financial Conduct Authority in the conduct of investment business. Walter Scott is a non-bank subsidiary and 100% owned by The Bank of New York Mellon Corporation. All operations are based in Edinburgh, Scotland with a client service presence in the United States. Walter Scott is responsible for portfolios managed on behalf of pension plans, endowments and similar institutional investors.

EXPLANATORY NOTES

To receive a list of composite descriptions of Walter Scott and/or GIPS® reports, please email <u>clientservice@walterscott.com</u> or contact the Client Management team using the telephone number or address shown at the end of this document.

COMPOSITE DESCRIPTION

This composite includes all emerging markets portfolios. Portfolios within the composite typically hold 40 to 60 stocks. Benchmark change: On 1st January 2018, the benchmark was changed from MSCI Emerging Markets (gdr) to MSCI Emerging Markets (ndr). This change has been applied to the composite effective 1st January 2001. The revision has been made as the ndr (net dividends re-invested) index applies withholding tax rates that are more similar to the constituents of the composite than the tax rates applied to the gdr (gross dividends re-invested) index. Prior to 1st January 2001, only the gdr index was in existence.

FEES

Net of management fee composite returns are calculated by deducting a model fee from the gross return. Actual management fees may differ from the model fees used and performance-based fees may result in higher fees than model fees applied. The model fee rate is higher than the 10-year average actual composite fee rate as at 31 December 2023. The model rate deducted is equivalent to the highest fee rate that would be charged to the intended audience. For further details of fee rates see Part II of Form ADV.

PORTFOLIO CHARACTERISTICS DEFINITIONS

Please contact us on clientservice@walterscott.com

for further information on the methodologies used in the calculation of the portfolio characteristics shown.

BENCHMARK DEFINITION

MSCI Emerging Markets: an equity benchmark that represents large and mid-cap equity performance across emerging markets countries. It is not directly exposed to developed markets. Further information can be found at www.msci.com.

KEY INVESTMENT RISKS

Equities are subject to market, market sector, market liquidity, issuer, and investment style risks, to varying degrees. Small and midsized company stocks tend to be more volatile and less liquid than larger company stocks as these companies are less established and have more volatile earnings histories. Investing in foreign denominated and/ or domiciled securities involves special risks, including changes in currency exchange rates, political, economic, and social instability, limited company information, differing auditing and legal standards, and less market liquidity. These risks generally are greater with emerging market countries.

Investment return and principal value of an investment will fluctuate, so that when an investment is sold, the amount returned may be less than that originally invested.

IMPORTANT REGULATORY INFORMATION

This information is for institutional investors only. This is a financial promotion. The factsheet is provided for general information only and should not be construed as investment advice or a recommendation. This information does not represent and must not be construed as an offer or a solicitation of an offer to buy or sell securities, commodities and/or any other financial instruments or products. This document may not be used for the purpose of an offer or solicitation in any jurisdiction or in any circumstances in which such offer or solicitation is unlawful or not authorised.

Walter Scott & Partners Limited (Walter Scott) is authorised and regulated in the **United Kingdom** by the Financial Conduct Authority. Walter Scott

is also registered as an investment adviser in the **US** with the Securities and Exchange Commission (SEC).

Securities offered in the **US** by BNY Mellon Securities Corporation (BNYMSC), a registered broker-dealer. Investment advisory products offered in the US through BNYMSC employees acting in their capacity as associated investment adviser representatives of BNYMSC.

Walter Scott is registered in Canada as an Exempt Market Dealer (EMD) (through which it offers certain investment vehicles on a private placement basis) in all Canadian provinces and is also availing itself of the International Adviser Exemption (IAE) in these same provinces with the exception of Prince Edward Island. Each of the EMD registration and the IAE are in compliance with National Instrument 31-103, Registration Requirements, Exemptions and Ongoing Registrant Obligations.

In Australia, this material is provided on the basis that you are a wholesale client as defined within \$761G of the Corporations Act 2001. Walter Scott is registered as a foreign company under the Corporations Act 2001. It is exempt from the requirement to hold an Australian Financial Services License under the Corporations Act 2001 in respect of these services provided to Australian wholesale clients.

In **South Africa**, Walter Scott is registered as a Foreign Financial Services Provider with the Financial Sector Conduct Authority. FSP No. 9725.

Calls to Walter Scott & Partners Limited may be recorded in line with applicable laws and regulations and for training and monitoring purposes.

1.0_COM002188-009_17/01/2025

WALTER SCOTT & PARTNERS LIMITED, ONE CHARLOTTE SQUARE, EDINBURGH EH2 4DR
TEL: +44 (0)131 225 1357 · FAX: +44 (0)131 225 7997
WWW.WALTERSCOTT.COM